Архангельск (8182)63-90-72 Астана (7172)727-132 Астрахань (8512)99-46-04 Барнаул (3852)73-04-60 Белгород (4722)40-23-64 Брянск (4832)59-03-52 Владивосток (423)249-28-31 Волгоград (844)278-03-48 Вологда (8172)26-41-59 Воронеж (473)204-51-73 Екатеринбург (343)384-55-89 Иваново (4932)77-34-06

(3412)26-03-58 Ижевск Иркутск (395)279-98-46 Казань (843)206-01-48 Калининград (4012)72-03-81 Калуга (4842)92-23-67 Кемерово (3842)65-04-62 Киров (8332)68-02-04 Краснодар (861)203-40-90 Красноярск (391)204-63-61 Курск (4712)77-13-04 Липецк (4742)52-20-81

Магнитогорск (3519)55-03-13 Москва (495)268-04-70 Мурманск (8152)59-64-93 Набережные Челны (8552)20-53-41 Нижний Новгород (831)429-08-12 Новокузнецк (3843)20-46-81 Новосибирск (383)227-86-73 Омск (3812)21-46-40 Орел (4862)44-53-42 Оренбург (3532)37-68-04 Пенза (8412)22-31-16

Пермь (342)205-81-47 Ростов-на-Дону (863)308-18-15 Рязань (4912)46-61-64 Самара (846)206-03-16 Санкт-Петербург (812)309-46-40 Саратов (845)249-38-78 Севастополь (8692)22-31-93 Симферополь (3652)67-13-56 Смоленск (4812)29-41-54 Сочи (862)225-72-31 Ставрополь (8652)20-65-13

Киргизия (996)312-96-26-47

Россия (495)268-04-70

Казахстан (772)734-952-31

https://greetmed.nt-rt.ru || gdc@nt-rt.ru

КАТАЛОГ НА ПЕРЕВЯЗОЧНЫЙ МАТЕРИАЛ ДЛЯ РАН





(3462)77-98-35 (4822)63-31-35 Томск (3822)98-41-53 Тула (4872)74-02-29 Тюмень (3452)66-21-18 Ульяновск (8422)24-23-59 **Y**¢a (347)229-48-12 Хабаровск (4212)92-98-04 Челябинск (351)202-03-61 Череповец (8202)49-02-64 Ярославль (4852)69-52-93

Сургут

Тверь



We Ningbo Greetmed Medical Instruments Co.,Ltd. is very specialized in the research and manufacture of general and advanced Medical Dressings, we also be professional in a complete and mature system on (advance) wound care products, to support a full disposable line for worldwide various patient.

We have FDA registered, CE, ISO 13485 Certificates;

We currently hold more than 30 national invention patents and intellectual properties.

Basing on our ten years growing experience, our company owns not only the clinic wound care professional talents but also a graphic designer department who designs the special any shapes of dressings according to customers' requirements. High quality, comprehensive service and medical theory support, simple burdensome works of nursing stuffs, improve the life quality of patients.

Best service to all old and new clients!

Best greeting to all patients in the world!

We pray no disaster, no flu. We hope everyone is health and fortunate.



Hydrogel Dressing

Hydrogel dressing is a kind of new dressing made of hygroscopic macromolecules gelatin which contains much water.

Main mechanism:

1. By providing water to the dry scab to hydrating dead tissue, and dead tissue, bacteria can be wrapped, separated and removed which creats autolysis debridement.

2. It can absorb exudates from the wound to keep the wound in moist enviroment

Product explanation:

 Hydrogel dressing can be classified as liquid hydrogel (debridement gel) and solid hydrogel (Hydrogel dressing).
Bridement gel is content of 90% water, and this kind of hydrogel is transparent liquid gel.

3. There is highly permeable coated polyurethane film on the outer layer of self-adherent hydrogel dressing, and the self-adherent hydrogel dressing is waterproof, air-permeable and convenient for use.

4. Hydrogel dressing is highly hygroscopic and it can absorb exudates more than 3 times of its own weight.

Main performance of hydrogel dressing:

1. Bridement gel is content of 90% water, this can supply water to the wound and at the same time absorb exudates from the wound. Therefore wound will not become dry and dead.

2. Bridement gel can hydrate dead tissue, and dead tissue can be wrapped, separated and removed which creates autolysis debridement.

3. It can enable the regeneration of the granulation tissue, enchage

Hydrogel Dressing				
Item Code	Size			
GT 4101	GT 4101 2" x 2" (5cm x 5cm)			
GT 4102	GT 4102 4" x 4" (10cm x 10cm)			
GT 4103 4" x 8" (10cm x 20cm)				
GT 4105	GT 4105 6" x 6" (15cm x 15cm)			
GT 4510	GT 4510 1.5 oz(42g)tube			
GT 4512 3 oz(85g)tube				
Packing : 1pc/blister pouch, 20pcs/box, 10boxes/case				



splitting and migration of epithelium cells, speed up wound healing and reduce the chance of scar formation.

4. It is soft, comfortable, and elastic, and can reduce pain from the wound. It would no stick on the wound, so there is no secondary damage to the skin.

5. It will not be fragmentized after absorbing exudates.

6. It is transparent, so it is easy to observe the wound.

7. There is highly permeable polyurethane film on self-adherent hydrogel dressing, so the self-adherent hydrogel is air-permeable, waterproof, antibacterial, safe, convenient for using.

Use guide and cautions:

1. Clean the wound with saline water before using and make the skin around the wound dry.

2. When filling the wound with debridement gel, the gel should be at the same level with the sorrounding skin, and there should be foam dressing or hydrocolloid dressing on the outer layer.

3. It is not applicable for III degree burn wound.

4. Debridement gel has the function of autolysis debridement. If wound area enlarges, it is the normal phenomenon.


5. When the hydrogel dressing turns muddy, it is indicated that dressing should be changed.

Applications:

1. Debridement gel is applicable to dry-scabbed, decomposed wound, and wound with cavity and sinus tract.

2. Hydrogel dressing is applicable for all kinds of chronic wound, I-II degree burn wound, donation wound and so on.

3. It is especially applicable for superficial injury, such as abrasion wound, cut wound and burn wound.



Alginate Dressing & Alginate dressing with silver

Alginate Dressing is a kind of high -tech mixed by aliginate fiber which is refined from the natural seaweed plant and calcium ion through special prcess.

Meachanism:

- 1. Excellence absorbency
- 2. There is gel on the surface of the wound to provide moist environment which could speed up the healing process
- 3. Ca**≕Na** Could be Changed Ca can activate prothrombin and accelerate the cruor
- 4. Protect nerve erminals and reduce the pain
- 5. Fiber could be bulgy after absorbing, and bacteria is locked inside fibers, therefore the dressing is bacteriostatic.

Product Instruction:

Moisture absorption meachanism of cotton fiber and gauze pad Good absorbency and gelation capacity

Viscosity coefficient >800cp Ash<0.5%, fiber denier:1.5D-2.5D Strength:1.5g/D Elongation at break>10%

Water absorption≥10, bacteriostasis ratio >80%

Function:

1. It is the mixture of natural seaweed and Calcium ion, and it has good histocompatibility

 Gel could be formed when the dressing meets exudates and blood, skin then Could be protected and would healing would be much faster.
The dressing could absorb lots of exudates quickly, and it is soft and comfortable the skin.

Alginate Dressing				
Item Code Size				
GT 5301	2"x2"(5cmx5cm)			
GT 5302	3"x3"(7.5cmx7.5cm)			
GT 5303	4"x4"(10cmx10cm)			
GT 5304	4"x8"(10cmx20cm)			
GT 5305	6"x8"(15cmx20cm)			
GT 5406	3/4"x12"(2cmx30cm)			
GT 5407	3/4"x16"(2cmx40cm)			

Packing: 1pc/blister pouch, 20pcs/box, 10boxes/case



4. Release of Calcium ion could activate prothrombin, and accelerate the cruor.

5. It will not stick on the wound, it will protect the nerve terminals, reduce pain and easy to be peeled off from the skin.

6. Maceration of the skin around the wound will not occur.

7. It can be biologically degradable and environment-Friendly

8. It is soft and can be filled in the wound, and enhance the growth of the cavity.

Application

1. All kind of moderate and high exdated wounds

2. All kinds of acute and chronic wounds hemorrhagic wounds

3. All kinds of difficult healing wounds such Crura venous ulcer, bedsore, diabete ulcer, post-operation wound of tumour and abscess 4. Donation wound

5. All kinds of Icauna, antrum wouds, scuh as nasla cavity, anus and intestines;

Cautions:

1. It is not adaptable for dry wound.

2. Wound should be cleaned and dried before being used.

3. Alginate calcium dressing should be 2cm bigger than thwound area to make sure that dressing could be adherent to the skin completely

4. The Dressing should not be on the wound for more than one week. 5. When the exudates on the wound become less, it is suggested to stop using the dressing and change to another kind of dressing, such as hydrocolloid dressing.

6. When filling the combed top into the cavity, it should be started from deep end and no space should be left or healing would be affected.



Alginate Dressing with silver

Size	
2"x2"(5cmx5cm)	
3"x3"(7.5cmx7.5cm)	
4"x4"(10cmx10cm)	
4"x8"(10cmx20cm)	
6"x8"(15cmx20cm)	
3/4"x12"(2cmx30cm)	
3/4"x16"(2cmx40cm)	

Packing : 1pc/blister pouch, 20pcs/box, 10boxes/case





Foam Dressing

Foam dressing is a kind of new dressing made of foaming medical polyurethane which contains CMC. Mechanism illustration of foam dressing

Mechanisms:

1. The porous structure helps it with more and faster absorbency.

2. Gel can be formed after absorbing exudates to keep moist enviroment for the wound.

3. It has water-lock function.

4. Caminoted to a semi-permeable, anti-bacteria and water-proof polyurethane film backing.

5. It is soft, elastic, comfortable and can decrease the wound pressure.

6. The porous structure can absorbe peculiar smell.

Product Description:

1. The dressing is made of medical polyurethane foam with CMC, including non-adherent foam dressing, foam dressing with polyurethane film, self-adherent foam dressing and silver ion foam dressing.

2. Product thickness: 2-6mm, GSM: 735g/m2/5mm (thickness)

3. The moisture permeability of polyurethane film which laminated on the foam dressing: 1.84g/10cm2/24h/37°C Absorbent capability

6.49g/10cm2/24h/37°CTotal absorbent capacitance

8.78g/10cm2/24h/37°C

4. Hygroscopic ratio ≥ 8.

5. Adhesive part of self-adherent foam dressing is made of extra thin hydrocolloid dressing which can enhance wound healing.

Product Performance:

1. High absorbency, it can absorb lots of exudates and reduce maceration to the skin.

2. It has water-lock function.

3. The semi-permeable polyurethane film can protect the wound against water, bacterial and foreign matters.

4. Provide moist environment to promote wound healing.

5. Non-adherent to the wound, no pain will occure when remove dressing.

6. It is soft, elastic and comfortable to the skin and has good cushioning.

7. Besides the above functions, silver ion foam dressing is also antibacterial.

8. Available in different sizes and shapes to meet the clinical needs.

Applications:

1. It is adaptable to different phases of wound, especially to heavy exudated wounds.

2. I-II degree burn and scald wound.

3. For burn and scald wound, consmetic operation and shin-donor sites.

4. Ulcer, bedsore, pressure ulcers and cavity wound.

5. Post-operation surgery wounds and injuries.

6. Silver ion foam dressing is especially used for infected wounds with heavy exudates.

Cautions:

1. Make sure the wound area is clean and dry before using dressing.

2. Foam dressing should be 2cm bigger than the wound.

3. When the exudates is 2cm close the foam dressing edge, the foam dressing should be changed.

4. It can be used together with other dressings.







Foam Dressing (Composite with PU film)					
Item Code Thickness Size					
GT 3101	5.0 mm	2"x2"(5cmx5cm)			
GT 3102	5. 0mm	5.0mm 4"x4"(10cmx10cm)			
GT 3103	5.0mm 4"x8"(10cmx20cm)				
GT 3104	GT 3104 5.0mm 6"x6"(15cmx15cm)				
GT 3105 5.0mm 8"x8"(20cmx20cm)					
Packing: 1pc/blister pouch, 10pcs/box, 10boxes/case					

Foam Dressing (Self-adhesive)						
Item Code	Item Code Thickness Size					
GT 3201	GT 3201 5.0mm 2"x2"(5cmx5cm)					
GT 3202	5. 0mm	4"x4"(10cmx10cm)				
GT 3203	GT 3203 5.0mm 4"x8"(10cmx20cm)					
GT 3204	GT 3204 5.0mm 6"x6"(15cmx15cm)					
GT 3205 5.0mm 8"x8"(20cmx20cm)						
Packing : 1pc/blister pouch, 10pcs/box, 10boxes/case						







Wound Dressing with Silver ions

Sliver ions dressing is an antibacterial dressing which is made of compound high molecular hygroscopic fiber and silver ions fibers.

Main mechanism:

1. Silver ions dressing discharges silver ios when contacting exudates from the wound.

2. When silver ions combines apoenzyme of bacterial, apoenzyme of bacterial, apoenzyme will lose the function of activation and silver ios then can kill the bacterial.

3. Silver ions can combine with DNA, RNA of bacterial and virus to keep them from replicating.

4. When silver ions combines with apoenzyme of metal in the wound, density of zinc, Calcium and copper ions could be increased, and wound will heal much faster.

Product explanation:

1. Silver ions dressing is antibacterial for many kinds of microorganism and it is not drug-resistant.

2. Silver ions dressing can continuously kill bacterial and virus, and this can last for 5-7 days, bactericidal rate >99%.

3. It can speed up healing of the wound and reduce the chance of scar formation.

4. It will not stick on the wound, and no pain when the fressing is changed. Secondary damage to the wound will not happen.

Applications:

1. It can be used as curing highlyexudated infected wound and wounds tending to be infected.

2. It can be used for difficult healing chronic wounds(such as diabetic foot wound, Venous leg ulcer and so on)

3. It can be filled into deep wound to keep it from being infected.

4. It can be used as anti-infection means for donated and donation wounds.

Use guide and cautions:

1. Clean the wound with saline water before using and make the skin around the wound dry.

2. Silver ions dressing needs to be used together with other dressings such as foam dressing, alginate calcium dressing.

3. It is suggested to change the dressing every 3-4 daysaccording to clinical needs.

Wound Dressing with Silver ions

Item Code	Size	
GT 3151	2"x2"(5cmx5cm)	
GT 3152	4"x4"(10cmx10cm)	
GT 3153	4"x8"(10cmx20cm)	
GT 3154	6"x6"(15cmx15cm)	
GT 3155	8"x8"(20cmx20cm)	
Packing : 1pc/blister pouch, 10pcs/box, 10boxes/case		

Hydrocolloid Dressing

Hydrocolloid dressing is a kind of elastic dressing made of medical hot-melt adhesive with CMC (carboxymethylcellulose) hydrophilic granules.

Product description:

1. There is semi-permeable matte polyurethane or polyurethane foam to enhance the absorbency. Film thickness : 0.025-0.035**mm.**

2. When the hydrocolloid dressing is 0.4mm thick:

Permeablity: 0.34g/10cm²/24h/37°C; 1.06g/10cm²/72h/37°C

Hygroscopic ability: 2.40g/10cm²/24h/37°C; 2.46g/10cm²/72h/37°C

Hygroscopic capacity: 2.74g/10cm²/24h/37°C; 3.52g/10cm²/72h/37°C (Only for reference)

3. Hygroscopic capability: 2.83g/g/24h/37°C; 3.23g/g/72h/37°C (Only for reference)

4. PH 5.7 Acid & Alkali Resistance PH 3-12.

5. Hygroscopic capacity and hygroscopic capability can be adjusted according to clinical need.

Characteritics:

1. Excellent absorption capability.

2. Keep the wound a moist environment, accelerate wound healing precess, effectively reduce pains and wound care frequency.

3. Water-proof, air permit, keep the wound from outer comtamination.

4. Self-adhesive and with suitable elastic, comfortable to wear.

5. Please change the dressing when it turns white.

6. Easy to move off, and no adhensive with wound, so effectively

reduce the possible damage and pains.

7. Various sizes and shapes valid.



Applications:

For low or moderate exuded wounds

1. Crura venous ucler. 2. I-II degree bedsores. 3. Superficial and small burn wound. 4. Post-operation wound. 5. Donation wound. 6. All kinds of superficial wound and face -lifting wound. 7. For periods of granulation and epithelialisation of chronic wound.

Cautions:

1. Clean the wound before using the dressing and dry the wound area. 2. Hydrocolloid dressing should be 2cm bigger than the wound area to

make sure that dressing could be adherent to the skin completely. 3. If the wound is more than 5mm deep, it is better to fill in the wound with proper kind of dressing before using hydrocolloid dressing.

4. It is not suitable for wounds with great exudates.

5. When the dressing becomes white and expanded, this indicates that dressing should be changed.

6. At the very beginning of using the dressing, wound area maybe enlarged, this is caused by the debridement of the dressing and it is the normal situation.

7. There will be gel caused by the mixture of hydrocolloid molecule and exudates. As it looks like purulence secretion, it would be misunder stood as the wound infection. Just Clean it with saline water. 8. There maybe some smell from the dressing sometimes, and this smell could disappear when after cleaning the wound with saline water.

Dressing should be changed in time when there is leakage around the dressing.

Hydrocolloid Drocoing (ovtro thin)

Hydrocolloid Dressing (extra thin)			
Item Code Size			
GT 1301	2"x2"(5cmx5cm)		
GT 1302	3"x3"(7.5cmx7.5cm)		
GT 1303	4"x4"(10cmx10cm)		
GT 1304	6"x6"(15cmx15cm)		
GT 1305	6"x8"(15cmx20cm)		
GT 1306	8"x8"(20cm*20cm)		
GT 1307	3-1/8"x4-3/4"(8cmx12cm)		
GT 1308	6"x7-1/8"(15cmx18cm)		
GT 1309	6"x7-1/8"(15cmx18cm)		
GT 1401	2"x2"(5cmx5cm)		
GT 1402	3"x3"(7.5cmx7.5cm)		
GT 1403	4"x4"(10cmx10cm)		
GT 1405 6"x6"(15cmx15cm)			
GT 1406	6"x8"(15cmx20cm)		
GT 1407 8"x8"(20cmx20cm)			
Packing : 1pc/blister pouch, 10pcs/box, 10box			



Hydrocolloid Dressing with Foam

ltem Code	Size	Packing	
GT 3015	5cm x 5cm	1pc/blister pouch, 20pcs/Mid-box,10boxes/carton	
GT 3016	7.5 x 7.5cm	1pc/blister pouch, 10pcs/Mid-box,10boxes/carton	
GT 3017	10cm x 10cm	1pc/blister pouch, 10pcs/Mid-box,10boxes/carton	
GT 3018	15cm x 15cm	1pc/blister pouch, 10pcs/Mid-box,10boxes/carton	



Wound Dressing ----Self -adhesive with absorbent pad

Available in strip coating and full coating for the adhesive Available in common non woven and waterproof non woven dressing layer.

High absorbency of the non adhesive absorbent pad Without causing allergic or meachanical irritation Can be removed without pain.

Wound Dressing ----Self -adhesive with absorbent pad

Item Code	Size	Packing
GT 801011	6 x7(3x4)cm	1pc/blister pouch, 100p cs/M id-box,12boxes/carton
GT 801013	9 x10(5x6)cm	1pc/blister pouch, 30pcs/Mid-box,24boxes/carton
GT 801014	9 x15(5x10)cm	1pc/blister pouch, 30pcs/Mid-box,24boxes/carton
GT 801015	10x20(5x15)cm	1pc/blister pouch, 25pcs/Mid-box,18boxes/carton
GT 801016	10x2 5(5x20)cm	1pc/blister pouch, 25pcs/Mid-box,18boxes/carto n



Wound Dressing ----Waterproof and transparent with absorbent pad

Made of polyurethane film, soft, waterproof and breathable Available in right-angle and round angle High absorbancy of the non adhesive absorbant and Good

High absorbency of the non adhesive absorbent pad,Good breathability

Without causing allergic or meachanical irritation Can be removed without pain.



Wound Dressing ----Waterproof and transparent with absorbent pad

Item Code	Size	Packing	
GT 802012	6 x7(3x4)cm	1pc/blister pouch, 100pcs/Mid-box,12boxes/carton	
GT 802014	9 x10(5x6)cm	1pc/blister pou c h, 50pcs/Mid-box,24boxes/carton	
GT 802015	9 x1 5(5x10)cm	1pc/blister pouch, 50pcs/Mid-box,24boxes/carton	
GT 802016	10x20(5x15)cm	1pc/blister pouch, 50pcs/Mid-box,18boxes/carton	
GT 802018	10x25(5x20)cm	1pc/blister pouch, 50pcs/Mid-box,15boxes/carton	

Wound Dressing-Cannula Fixation Dressing (U shape)

GT102-210

Non woven fabric material

Soft, comfortable idea for the cannula fixed dressing Without causing allergic or mechanical irritation Size: 7.6 x 5.1cm, 6 x 8cm

Packing: 1pc/blister pouch, 100pcs/Mid-box,30boxes/carton Different sizes, shapes and packages can be produced as per requirements.



Made of Polyurethane film, soft, waterproof and breathable Ideal products for catheter, IV Fixation


I.V Cannula Dressing GT100101

Size: 4.4cm x 4.4cm Application: For fixing I.V. Especially for infants and premature babies Packing: 1 pc/blister pouch, 100pcs/box; 40boxes/case

I.V Cannula Dressing GT100101U

Size: 4.4cm x 4.4cm Application: For fixing I.V. Especially for infants and premature babies, and for fixing butterfly and drug kettle catheter Packing: 1 pc/blister pouch, 100pcs/box; 40boxes/case







I.V Cannula Dressing GT00102ZK

Size: 6cm x 7cm Application: For fixing I.V catheter(basic) Packing: 1 pc/blister pouch, 100pcs/box, 40boxes/case

I.V Cannula Dressing GT100403V

With Non woven underline Size: 7cm x 8.5cm Application: For fixing arterial and T-prolonged catheter Packing: 1 pc/blister pouch, 50pcs/box



I.V Cannula Dressing GT100704

Size: 10cm x 10cm Application: For ulcer, small donor sites, can be used separately or used to fix other non-adhesive absorbent dressing Packing: 1 pc/blister pouch, 100pcs/box, 20 boxes/case



I.V Cannula Dressing GT100905

Size: 10cm x 12cm Application: For fixing CVC(CRP) venae subclavia and segnental enesthetic catheter Packing: 1 pc/blister pouch, 100pcs/box, 20 boxes/case



I.V Cannula Dressing GT101106

Size: 10cm x 20cm Application: For donor sites and anesthetic catheter fixing Packing: 1 pc/blister pouch, 100pcs/box, 20 boxes/case



I.V Cannula Dressing GT100607V-01

With non woven fabric underline **Size:** 8.5 x 10.5cm

Application: for fixing multi-lumen catheter, pulmonary artery catheter, hemodialysis catheter, juguakar, jugualar vein and carotiod catheter

Packing: 1 pc/blister pouch, 100pcs/box, 20 boxes/case

I.V Cannula Dressing GT100607V-02

With non woven fabric underline **Size: 7 x** 8.5cm

Application: for fixing multi-lumen catheter, pulmonary artery catheter, hemodialysis catheter, juguakar, jugualar vein and carotiod catheter

Packing: 1 pc/blister pouch, 100pcs/box,20 boxes/case



I.V Cannula Dressing GT100608

With silicon absorbent pad Size: 12cm x 9cm

Application: for fixing multi-lumen catheter, pulmonary artery catheter, hemodialysis catheter, juguakar, hemodialysis catheter, juguakar, jugualar vein and carotiod catheter. Packing: 1 pc/blister pouch, 100pcs/box, 20 boxes/case

Cooling Gel Patch

GT085-120

For instant colling sensation soothes fever discomfort Produce fever quickly-Easy to use - Centle to the skin - Safe to use with medications -Contain non-drug - Soothes fever instantly -Stong adhesive power - 10 hours cooling effect Use Instructions: Pull off the transparent film and apply aikido gel surface to the effecled area.

To enhance the cooling effect, plance aikido gel in a refrigerator before use, don't place aikido gel in freeezer. Ajkido gel may be cut to the required size using a pair of scissors.





GT 102-200 I.V Cannula Fixing dressing with Pad

Size: 6 cm x 7 cm Application: for fixing PICC, and skin with little exudation from pinhole, and used as infants' naval plaster Packing: 1 pc/ blister pouch, 50 pcs/box, 40 boxes/case

GT102-220 Wound Skin Closure

Material: Made of strength ribs non-woven Application: It is a good assistant for sewing up the surgical wound and cosmetic surgery operation Cross Section: Providing excellent knot security, longer tisssue support.





GT102-230 Lattice Wound Tape

Material: Made of 100% cotton, with self-adhesive Soft, comfortable idea for the cannula fixed dress dressing Can be removed without pain Color: Skin

GT100-100 Wound adhesive plaster

Material: PVC, PE, PU, Cotton, Elastic, Non-woven etc. Color: White, Flesh, etc. Weight of adhesive: 32-40g/m2 Shape: Round,Square, Rectangle, Butterfly etc. Size: ¢22, ¢25,40x10mm,38x38mm,60x19mm, 72x19mm,76x19mm,76x38mm,114x50mm etc. Packing: 50pcs/box or 100pcs/box, 100box/carton

GT102-240 Sterile Soluble Hemostatic Gauze

Hemostatic gauze is an all-natural material produced from plant cellulose. When used properly, hemostatic gauze stops bleeding quickly and thoroughly in a wide variety of applications. Size: 5cm x 7.5cm





GT102-250

Absorbent Hemostatic Gauze (Dental Series)

Absorbent Hemostatic Gauze is made from all-natural plant cellulose, ensuring that it's easy on the enviroment in both production and use

Effective Hemostat:

Hemostatic Gauze is one of the most effective ways to accelerate the speed of the body's natural producess of hemostatsis stopping bleeding from samll wounds quickly and thoroughly. Size: 1.1cm x 1.1cm, 4 layers

GT085-100

Paraffin Impregnated Gauze Pad

Description features: Sterile Paraffin Gauze Dressings are made of 100% cotton gauze swabs impregnated with white soft paraffin. Their multi-trulle structures are indicated as a primary wound contact dressing for treatment of burns, ulcers and skin grafts. Sterile Paraffin Gauze Dressings are manufactured from highly-absorbent Gauze Swabs which have folded edges and thus prevent loose fibres and shredding. Size: 10cm x 10cm etc. Packing: each piece in foil pouch, 10 pouch/inner box,100pcs/ctn, Dim: 62 x 28 x32cm, G.W.: 8.0kgs, N.W.: 7.0kgs







GT096-200

Strip sports adhesive

The strip sports adhesive tape uses cotton cloth serving as a base material and adhesive cement mainly made of zinc oxide and rubber, and the adhesive cement is coated in a shape of strip. When the product is used, firstly clean and dry the skin, tear out the product according to the needed length, and apply it to the needed part. The product has the sports protection effect, but it can't be directly applied to the wounds. Size: 5/7.5/10/15/20cm X 5M

GT096-300 **Orthopedic Wool Padding** Material: 100% Cotton or Synthetic fiber Size: 5 / 7 5 / 10 / 15 / 20cm X 4M

GT096-400

Transparent film Rolls

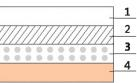
PU adhesive dressing The PU adhesive dressing is mainly formed by two parts: a base material (PU) and separate paper.

The PU base material is soft, thin and light and mainly used for fixing. The product is used for the protection of various open injuries. The product is low in sensitization, excellent in biological compatibility, bacteria-free and high in air permeation, and doesn't irritate or damage the skin nor affect the natural functions of the skin.

Material

- PET backing
- 🕗 PU Film
- 6 Medical Pressure
- Sensitive adhesive
- O Release paper

Size: 5cm x10m, 10cm x 10m, 15cm x10m





Wound Dressing - Adhesive Eye Pad

To comply with CE, ISO 13485:2003 and FDA. Available in different color and different material. Exremely permeable to air, easy perspiration, well conform on area around the eye. Comfortable and high absorbency of the non adhesive absorbent pad Without causing allergic or meachanical irritation Can be recoved without pain.

Wound Dressing - Adhesive Eye Pad			
ltem Code	Specificaion	Color	Pieces/box
GT 075-100	5.8cm x 8.3cm	White	50pcs x 24boxes, 1200pcs/case
G T 075 -110	6.5 cm x 9.5cm	White	50pcs x 24boxes, 1200pcs/case
GT 075-120	5.0 cm x 7. 5cm	White	50pcs x 24boxes, 1200pcs/case
	·		
GT 075-130	5.8cm x8.3cm	Skin	50pcs x 24boxes, 1200pcs/case
GT 075-140	6.5cm x 9.5cm	Skin	50pcs x 24boxes, 1200pcs/case
GT 075-150	5.0cm x 7.5cm	Skin	50pcs x 24boxes, 1200

Disposable Electrode

To comply with CE, ISO 13485:2003 and FDA, Comfortable and Convenient, no residual and non-irritable Excellent adhesive from special gel formula Different sizes and materail have been studied to meet the different requirements.

General Monitoring

Foam Recommended for ICU/CCU, Surgery, Emergency			
ltem Code	Description	Packaging -	Case Dimention
GT148-SF 01	Child, Solid Gel, 36x44mm	5 0/ pk, 40pk/cs	48x36x28cm
GT148-SF 05	Adult, Solid Gel, 42x50mm	50 / pk, 40pk/cs	48x36x28cm
GT148-SF 08	Adult, Solid Gel, Ø50mm	50 / pk, 40pk/cs	48x36x28cm
GT148-BA08	With 4mm banana plug, Ø50mm	50 / pk, 40pk/cs	43x55x28cm
GT148-SF 07	Neonatal, Solid Gel, Ø25.4mm	50 /pk, 40pk/cs	40x36x28cm
Cloth Recommended for ICU/CCU, Emergency, Long term			
Item Code	Description	Packaging	Case Dimention
GT148-SN 08	Cloth, Solid Gel, Ø50mm	50 /pk, 4 0pk/cs	40x36x28cm
Clear Tape Recommended for ICU/CCU, Surgery, Emergency, Long term, Holter			
ltem Code	Description	Packaging	Case Dimention
GT148-ST 31	Breathable clear tape, Solid Gel,Ø50mm	50/pk, 40pk/cs	40x36x28cm





Radio Translucent

Foam Recommended for Surgery, Emergency, Cath Lab, Radiology				
Item Code	Description	Packaging	Case Dimention	
GT148-SC 08	Adult, Solid Gel, Ø50mm	50/pk, 40pk/cs	40x36x28cm	

Stress / Diaphoretic

Recommended for ICU/CCU, Surgery, Stress, Holter, Emergency				
Item Code	Description	Packaging	Case Dimention	
GT148-SF 10	Adult, Solid Gel, 42x37mm	50 / p k, 40 pk/cs	40x36x28cm	

Wet Gel

Recommended usage ICU/CCU, Surgery, Stress, Holter, EMS, Emergency				
ltem Code	Description	Packaging	Case Dimention	
GT148-WF 32	Adult, Wet Gel, 52x47mm	50/pk, 40pk/cs	40x36x28cm	

Repositionable

Recommended usage ICU/CCU, Surgery, Emergency, Cath Lab, Radiology				
ltem Code	Description	Packaging	Case Dimention	
GT148-RS 01	Adult, Solid Gel, 32x40mm	3/pk, 10pk/bx, 12bx/cs	48x22x22cm	

ELECTROSURGICAL PENCILS ELECTROSURGICAL DISPOSABLE GROUNDING PADS



GT148-GP 01 For Child

Monopolar Size: 150mm x 90mm Terms of Validity: 2 years



GT148-GP 02 For Child

Bipolar Size: 150mm x 90mm; Terms of Validity: 2 years



GT148-GP 03 For Adult Monopolar Size: 210mm x 100mm; Terms of Validity: 2 years



GT148-GP 04 For Adult Bipolar Size: 210mm x 100mm; Terms of Validity: 2 years

GT148-GI 01 For Adult Bipolar Size: 180mm x 135mm; Terms of Validity: 2 years

ELECTROSURGICAL PENCILS ELECTROSURGICAL DISPOSABLE GROUNDING PADS



GT148-GC 01 For Child Monopolar, REM plug

Size: 150mm x 90mm Terms of Validity: 2 years



GT148-GC 03 For Adult Monopolar, HI-FI plug Size: 210mm x 100mm; Terms of Validity: 2 years







GT148-GI 02For Adult Bipolar, REM plug

Size: 180mm x 135mm Terms of Validity: 2 years



GT148-GC 02 For Child

Bipolar, REM plug Size: 150mm x 90mm Terms of Validity: 2 years



Архангельск (8182)63-90-72 Астана (7172)727-132 Астрахань (8512)99-46-04 Барнаул (3852)73-04-60 Белгород (4722)40-23-64 Брянск (4832)59-03-52 Владивосток (423)249-28-31 Волгоград (844)278-03-48 Вологда (8172)26-41-59 Воронеж (473)204-51-73 Екатеринбург (343)384-55-89 Иваново (4932)77-34-06 Ижевск (3412)26-03-58 Иркутск (395)279-98-46 Казань (843)206-01-48 Калининград (4012)72-03-81 Калуга (4842)92-23-67 Кемерово (3842)65-04-62 Киров (8332)68-02-04 Краснодар (861)203-40-90 Красноярск (391)204-63-61 Курск (4712)77-13-04 Липецк (4742)52-20-81

Магнитогорск (3519)55-03-13 Москва (495)268-04-70 Мурманск (8152)59-64-93 Набережные Челны (8552)20-53-41 Нижний Новгород (831)429-08-12 Новокузнецк (3843)20-46-81 Новосибирск (383)227-86-73 Омск (3812)21-46-40 Орел (4862)44-53-42 Оренбург (3532)37-68-04 Пенза (8412)22-31-16 Пермь (342)205-81-47 Ростов-на-Дону (863)308-18-15 Рязань (4912)46-61-64 Самара (846)206-03-16 Санкт-Петербург (812)309-46-40 Саратов (845)249-38-78 Севастополь (8692)22-31-93 Симферополь (3652)67-13-56 Смоленск (4812)29-41-54 Сочи (862)225-72-31 Ставрополь (8652)20-65-13 Сургут (3462)77-98-35 Тверь (4822)63-31-35 Томск (3822)98-41-53 Тула (4872)74-02-29 Тюмень (3452)66-21-18 Ульяновск (8422)24-23-59 Уфа (347)229-48-12 Хабаровск (4212)92-98-04 Челябинск (351)202-03-61 Череповец (8202)49-02-64 Ярославль (4852)69-52-93

Киргизия (996)312-96-26-47

Россия (495)268-04-70

Казахстан (772)734-952-31

https://greetmed.nt-rt.ru || gdc@nt-rt.ru